

### **Air**Touch

# How to fit the AirTouch N30i







Pull the frame and headgear over the head so the elbow sits on top and the headgear is positioned behind the head.



Place the cushion under the nose. Tighten or loosen the headgear until the cushion fits comfortably.



Squeeze the side buttons on the elbow and detach it from the frame.



Connect the air tubing from the device to the elbow.



Reattach the elbow to the frame. The mask is now ready to use.



Wear longer hair over the top of the headgear

Refer to the user guide for further instructions and complete labelling information, including indications, contraindications, warnings and precautions.

## Experience the ResMed AirTouch N30i today.

With a flexible, fabric-wrapped frame and our innovative ComfiSoft™ nasal cushion, ResMed's AirTouch N30i nasal mask is designed to bring your patients a more natural sleeping experience. By the sleep apnea brand most trusted by sleep physicians in the US.2







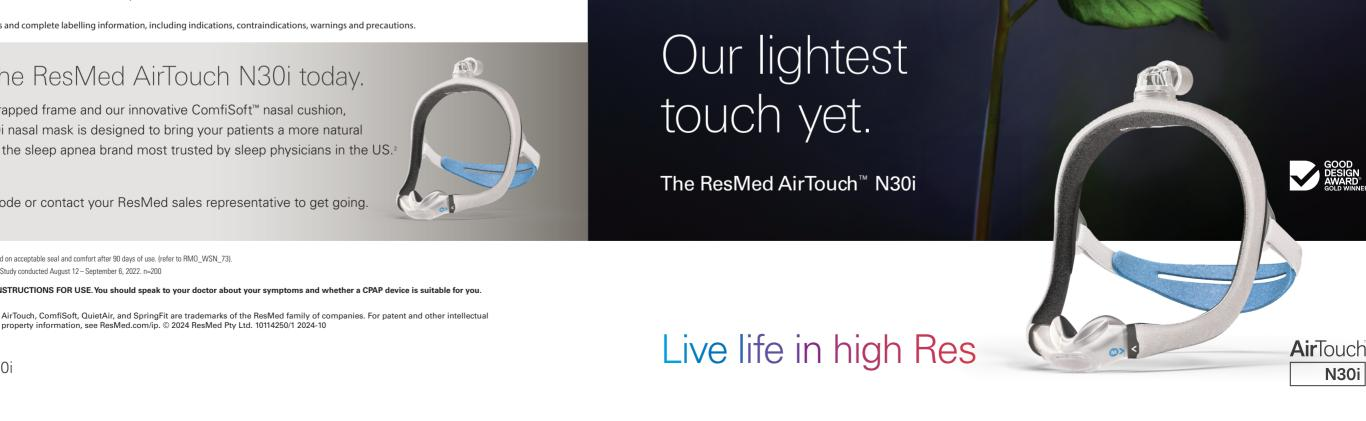
<sup>&</sup>lt;sup>2</sup> ResMed study of board certified sleep physicians in the U.S. Study conducted August 12 - September 6, 2022, n=200

ALWAYS READ THE LABEL AND FOLLOW THE INSTRUCTIONS FOR USE. You should speak to your doctor about your symptoms and whether a CPAP device is suitable for you.



Bella Vista NSW 2153 Australia


property information, see ResMed.com/ip. © 2024 ResMed Pty Ltd. 10114250/1 2024-10





### Meet the ResMed AirTouch™ N30i

Introducing the ResMed AirTouch™ N30i, an exceptionally comfortable tube-up nasal mask. The ComfiSoft™ cushion combines the reliable seal and durability of silicone with the natural comfort only fabric can bring. Both the cushion and the flexible SpringFit™ frame contour to the shape of the face and nose, and are designed to make compliance more achievable.



#### **ComfiSoft**<sup>™</sup> cushion

Fabric fused with silicone creates a cushion seal that's soft, breathable and moisture-wicking.



#### Cushion innovation

Soft fabric covers nearly all of the nasal area for ultimate skin comfort.

#### **Cushion back**

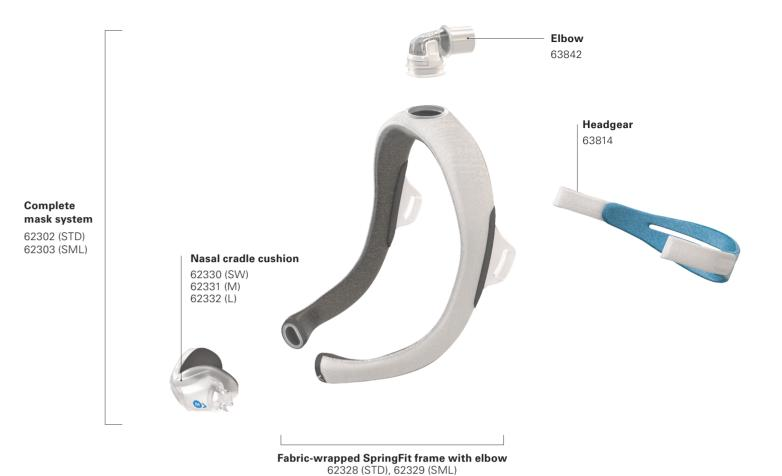
#### Nasal cradle design

Available in three sizes to cover 97% fit range.¹ The curved design contours to the patient's nose for a secure and comfortable seal all night.



#### **Cushion front**

QuietAir™ diffused vent
Designed to be quieter than
a whisper while minimising
breeze for both patients and
bed partners.



### AirTouch N30

#### Complete mask system

(includes mask frame, nasal cushion and headgear)

| Product name  | Product code |
|---|--------------|
| AirTouch N30i STD STPK APAC                         | 62302        |
| Includes: AirTouch N30i standard frame and headgear |              |
| Cushions: SW, M                                     |              |
| AirTouch N30i SML STPK APAC                         | 62303        |
| Includes: AirTouch N30i small frame and headgear    |              |
| Cushions: SW, M                                     |              |

#### Nasal cradle cushion

| Product name               | Product code |
|----------------------------|--------------|
| AirTouch N30i Cushion – SW | 62330        |
| AirTouch N30i Cushion – M  | 62331        |
| AirTouch N30i Cushion – L  | 62332        |

#### Fabric-wrapped SpringFit frame with elbow

| Product name                         | Product code |
|--------------------------------------|--------------|
| AirTouch N30i Frame with Elbow - STD | 62328        |
| AirTouch N30i Frame with Elbow - SML | 62329        |

### Accessories

| Product name              | Product code |
|---------------------------|--------------|
| 30i Elbow                 | 63842        |
| N30i/P30i Headgear        | 63814        |
| N30i/P30i QuietAir Vent   | 63889        |
| N30i/P30i Multi-Hold Vent | 63888        |



Live life in high Res